

# **Specification of Product**

- 1. Customer : BMZ
- 2. Product : Lithium-ion Rechargeable Cell
- 3. SDI Model : INR18650-29E
- 4. Approved by

Division			
Signature			
Date	/ /	/ /	/ /

- 5. Date of Application (YY/MM/DD) : 2016/11/11
- 6. Supplier : **SAMSUNG SDI Co., Ltd.** Battery Business Division

Issued	Checked	Approved
À		- Hand
Benjamin Han Assistant Engineer, CSG		Michael Rim Director, CSG

SA	MSUNG S	SDI Con	fidential	Proprietary



Spec. No.	INR18650-29E	Version No.	1.0	

# Revision history

Revision No.	Date ('yr-m-d)	Page	Item	Description	Changes / Author
v0.0	'12-10-30			First version	Tokio Kuwada
v1.0	'16-11-11			First Edition _ General	CS Team

SAMSUNG SDI Confidential Proprietary					
Spec. No.	INR18650-29E	Version No.	1.0		



#### 1. Scope

This product specification has been prepared to specify the rechargeable lithium-ion cell ('cell') to be supplied to the customer by Samsung SDI Co., Ltd.

# 2. Description and Model

2.1 Description	Cell (lithium-ion rechargeable cell)
2.2 Model	INR18650-29E
2.3 Site	Manufactured in Korea

# 3. Nominal Specifications

Item	Specification
3.1 Standard discharge Capacity	<u>Min 2,750mAh</u> <u>- Charge : 0.5C(1,375mA), 4.2V, 0.02C(55mA) cutoff @ RT</u> <u>- Discharge : 0.2C(550mA), 2.5V cutoff @ RT</u> <u>* 1C = 2,750mA</u>
3.2 Charging Voltage	4.2V
3.3 Nominal Voltage	3.65V
3.4 Charging Method	CC-CV (constant voltage with limited current)
3.5 Charging Current	Standard charge: 1,375mA
3.6 Charging Time	Standard charge: 3hours
3.7 Max. Charge Current	2,750mA (not for cycle life)
3.8 Max. Discharge Current	5,500mA (for continuous discharge) 8,250mA (not for continuous discharge)
3.9 Discharge Cut-off Voltage	2.5V
3.10 Cell Weight	48g max
3.11 Cell Dimension	Height : Max. 65.0mm Diameter : Max. Φ 18.40 mm
3.12 Operating Temperature (Cell Surface Temperature)	Charge : 0 to 45°C Discharge : -20 to 60°C
3.13 Storage Temperature	1 year : -20~ <u>23°C (</u> 1*) 3 months : -20~45°C (1*) 1 month : -20~60°C (1*)

Note (1): If the cell is kept as ex-factory status, (30% of charge),

the capacity recovery rate is more than 80%.

SAMSUNG SDI Confidential Proprietary				
Spec. No.	INR18650-29E	Version No.	1.0	



# 4. Outline Dimensions

See the Fig. 1

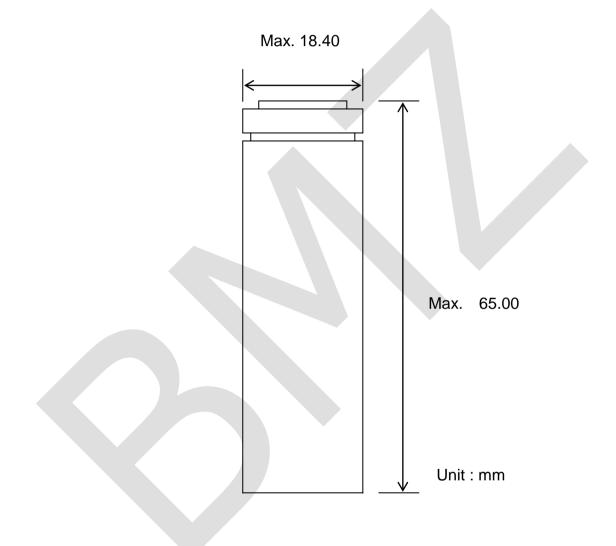


Fig. 1 Outline Dimensions of INR18650-29E

Spec. No.	INR18650-29E	Version No.	1.0	
Spec. No.	INR18650-29E	Version No.		1.0



#### 5. Appearance

There shall be no such defects as scratch, rust, discoloration, leakage which may adversely affect commercial value of the cell.

#### 6. Standard Test Conditions

6.1 Environmental Conditions

Unless otherwise specified, all tests stated in this specification are conducted at temperature  $23\pm3^{\circ}$  and humidity under 65%.

- 6.2 Measuring Equipment
  - (1) Amp-meter and Volt-meter

The amp-meter and volt-meter should have an accuracy of the grade 0.5mA and mV or higher.

(2) Slide caliper

The slide caliper should have 0.01 mm scale.

(3) Impedance meter

The impedance meter with AC 1kHz should be used.

#### 7. Characteristics

7.1 Standard Charge

This "Standard Charge" means charging the cell with charge current of 0.5C(1,375mA) and constant voltage 4.2V at 23°C, 0.02C(55mA) cutoff.

7.2 Standard Discharge Capacity

The standard discharge capacity is the initial discharge capacity of the cell, which is measured with discharge current of 0.02C(550mA) with 2.50V cut-off <u>at 23°C</u> within 1 hour after the Standard charge.

Standard Discharge Capacity  $\geq$  2,750mAh

#### 7.3 Rated Discharge Capacity

The rated discharge capacity is the initial discharge capacity of the cell, which is measured with discharge current of 1C(2,750mA) with 2.50V cut-off <u>at 23°C</u> within 1 hour after the Standard charge.

Rated Discharge Capacity  $\geq$  2,668mAh (97% of 2,750mAh)

#### 7.4 Initial internal impedance

Initial internal impedance measured at AC 1kHz after Standard charge.

Initial internal impedance  $\leq$  35m $\Omega$ 

SAM	SUNG
	SDI

Spec. No.	INR18650-29E	Version No.	1.0	

# 7.5 Temperature Dependence of Discharge Capacity

Discharge capacity comparison at each temperature, measured with discharge constant current 2,750mA and 2.50V cut-off with follow temperature after the Standard charging at 23°C.

Charge Temperature	Discharge temperature		
<u>23°C</u>	-10°C	<u>23°C</u>	40°C
Relative Capacity	60%	97%	97%

#### Note: If charge temperature and discharge temperature is not the same, the interval for temperature change is 3 hours.

Percentage as an index of the Standard discharge capacity (=2,750mAh) is 100%.

# 7.6 Discharge Rate Capabilities

Discharge capacity is measured with the various currents in under table and 2.50V cut-off after the Standard charge at 23°C.

	Discharge Condition			
Current	0.2C (550mA)	1C (2750mA)	2C (5500mA)	3C (8250mA)
Relative Capacity	100%	97%	95%	92%

Note: Percentage as an index of the Standard discharge capacity (=2,750mAh) is 100%.

7.7 Cycle Life 1

Each cycle is an interval between the charge (charge current 1,375mA) with 0.05C(138mA) cut-off and the discharge (discharge current 2,750mA) with 2.50V cut-off. Capacity after 500cycles.

Capacity  $\geq$  1,868mAh (70% of Rated Capacity)

# 7.8 Cycle Life 2

Each cycle is an interval between the charge (charge current 1,375mA) with 0.05C(138mA) cut-off and the discharge (discharge current 5,500mA) with 2.50V cut-off. Capacity after 300cycles.

<u>Capacity</u> ≥ 1,868mAh (70% of Rated Capacity)

# 7.9 Storage Characteristics

Capacity after storage for 30days at 60°C after the Standard charged (SOC50% at 23°C), measured with discharge current 2,750mA with 2.50V cut-off at 23°C.

Capacity recovery(after the storage)  $\geq$  2,400mAh (90% of Rated Capacity)



Spec. No.INR18650-29EVersion No.1.0

7.10 Status of the cell as of ex-factory

The cell should be shipped in  $3.44V \sim 3.54V$  Charging voltage range.

# 8. Mechanical Characteristics

#### 8.1 Drop Test

 Test method: Each fully charged cell or battery is dropped three times from a height of

 1.0 m onto a concrete floor. The cells or batteries are dropped so as to

 obtain impacts in random orientations. After the test, the sample shall be

 put on rest for a minimum of one hour and then a visual inspection shall

 be performed.

Criteria: No fire, no explosion

(Test shall be performed with the following criteria IEC 62133)

# 8.2 Vibration Test

 Test method: As to the UN transportation regulation(UN38.3), for each axis (X and Y

 axis with cylindrical cells) 7Hz→200Hz→7Hz for 15min,

 repetition 12 times totally 3hours, the acceleration 1g during 7 to 18Hz

 and 8g (amplitude 1.6mm) up to 200Hz.

 Criteria: No leakage, with less than 10mV of OCV drop

# 9. Safety

9.1 Overcharge test

Test method: To charge the standard charged cell with 12V and 3C(8,250mA) at 23°C for 7 hours

<u>Criteria: No fire, and no explosion.</u> <u>Overcharge test shall be performed with the UL1642 standard</u>

# 9.2 External short-circuit test

Test method: Fully rated charged cell is to be short-circuited by connecting the positiveand negative terminals of the battery with a circuit load having aresistance load of 80 ±20 mΩ. The battery is to discharge until a fire orexplosion is obtained, or until it has reached a completely dischargedstate of less than 0.2 V and the battery case temperature has returned to±10°C of ambient temperature. The return to near ambient of the battery(cell) casing in an indication of ultimate results.Tests are to be conducted at 20 ±5°C and at 55 ±5°C.

<u>Criteria: No fire, and no explosion.</u> External short-circuit test shall be performed with the UL1642 standard

Spec. No.INR18650-29EVersion No.1.0
-------------------------------------



9.3 Forced discharge test

Test method: A discharged cell is subjected to a reverse charge at 1.0C(2,750mA) for 90 min.

<u>Criteria: No fire, and no explosion.</u> Forced discharge test shall be performed with the IEC62133 standard

#### 9.4 Heating test

Test method: To heat up the standard charged cell at heating rate 5°C per minute up to 130°C and keep the cell in oven for 1 hour.

Criteria: No fire, and no explosion.

#### 10. Warranty

Samsung SDI will be responsible for replacing the cell against defects or poor workmanship for fifteen(15) from the date of shipping. Any other problems caused by malfunction of the equipment or unsuitable use of the cell are not under this warranty. The warranty set forth in proper use, handling conditions described above, and excludes in the case of a defect which is not related to manufacturing of the cell.

#### 11. Others

11.1 Storage for a long time

If the cell is kept for a long time (3months or more), It is strongly recommended that the cell is preserved at dry and low-temperature.

#### 11.2 Other

Any matters that specifications does not have, should be conferred with between the both parties.

SAMSUNG SDI Con	nfidential Proprietary
-----------------	------------------------

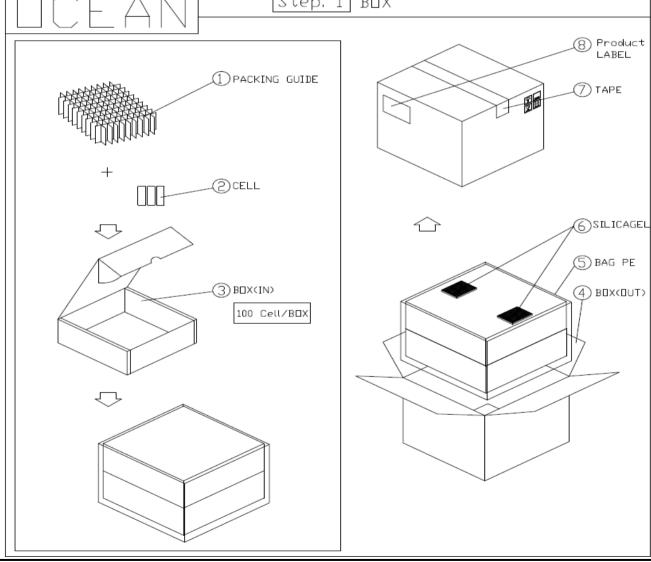
Spec. No.	INR18650-29E	Version No.	1.0	
Spec. 110.	111110050 272	version i vo.	1.0	

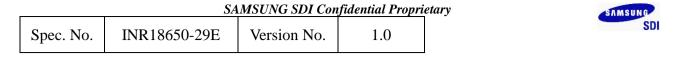


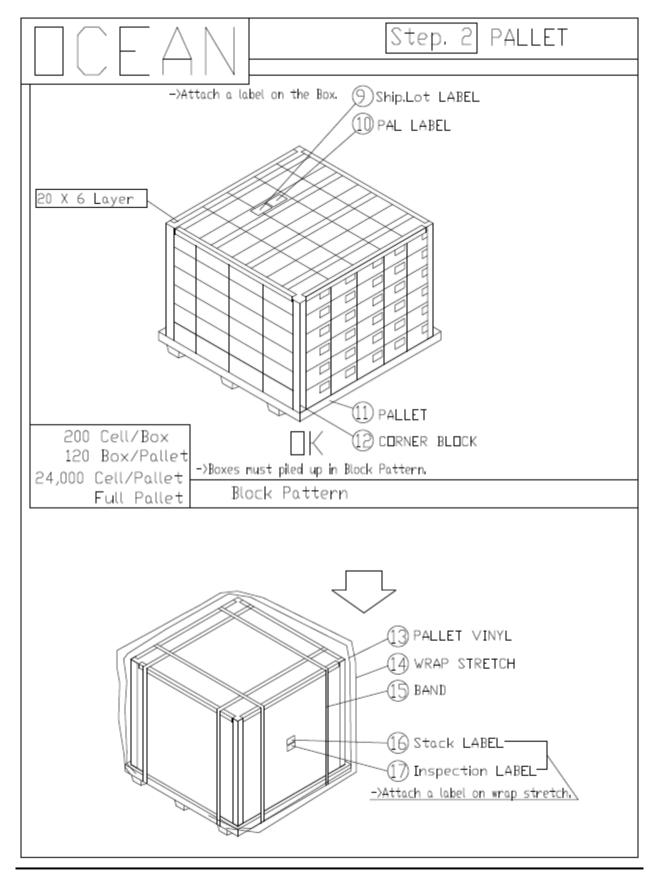
# 12. Packaging

# 12.1 Ocean

N	PART NAME	MATERIAL	Q'ty	NΠ	PART NAME	MATERIAL	Q'ty
1	PACKING GUIDE	MANITLA 200a	2 pcs/BOX	9	Ship.Lot LABEL	art paper	1 pcs /PALLET
1	FACKING GOIDE	MANILA 300g		10	PAL LABEL	ART PAPER	1 pcs /PALLET
2	CELL	CILINDERICAL	200 pcs/B <b>O</b> X	11	PALLET	PLASTIC	1 pcs /PALLET
	BIIX(PACKING CASE IN)	SW1-E	2 pcs/B <b>⊡</b> X	12	Corner Block	C.F.B	8 pcs /PALLET
	BOX(PACKING CASE OUT)	DW1-BA	1 pcs/B <b>□</b> X	13	PALLET VINYL	LD-PE	1 pcs /PALLET
5	BAG PE	LD-PE	1 p⊂s/B <b>O</b> X	14	WRAP STRETCH	LD-PE	0.044 ROL/PALLET
6	SILICAGEL	SI	2 pcs/BOX	15	BAND (BAND PP)	PP	0.016 ROL/PALLET
7	TAPE	<b>O</b> PP	0.02ROL/BOX	16	Stack LABEL	ART PAPER	1 pcs /PALLET
8	Product LABEL	ART PAPER	1 pcs/BOX	17	Inspection LABEL	ART PAPER	1 pcs /PALLET
	Step. 1 BOX						





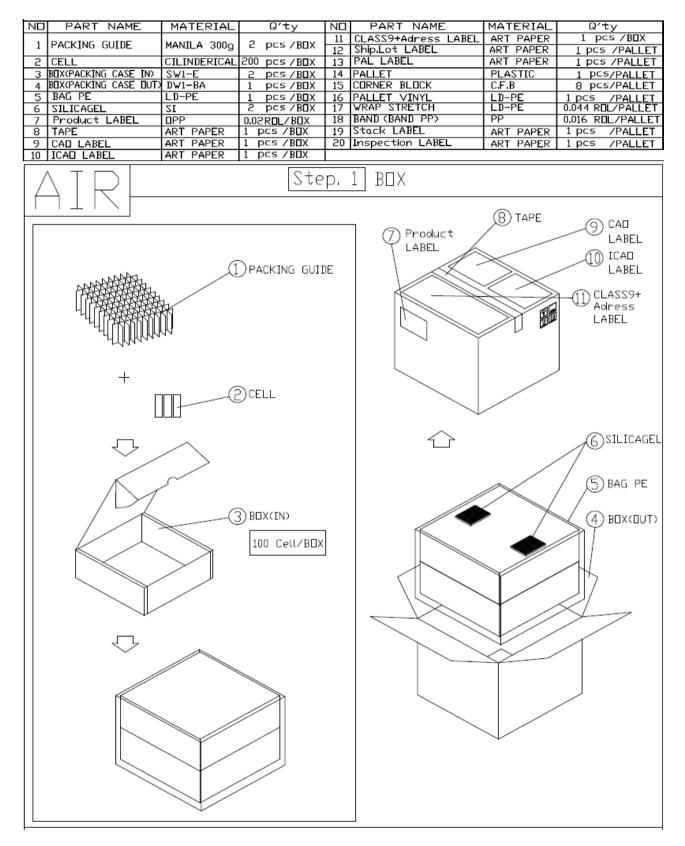


SAMSUNG SDI Confidential Proprietary
--------------------------------------

Spec. No.	INR18650-29E	Version No.	1.0
-----------	--------------	-------------	-----



#### 12.2 Air



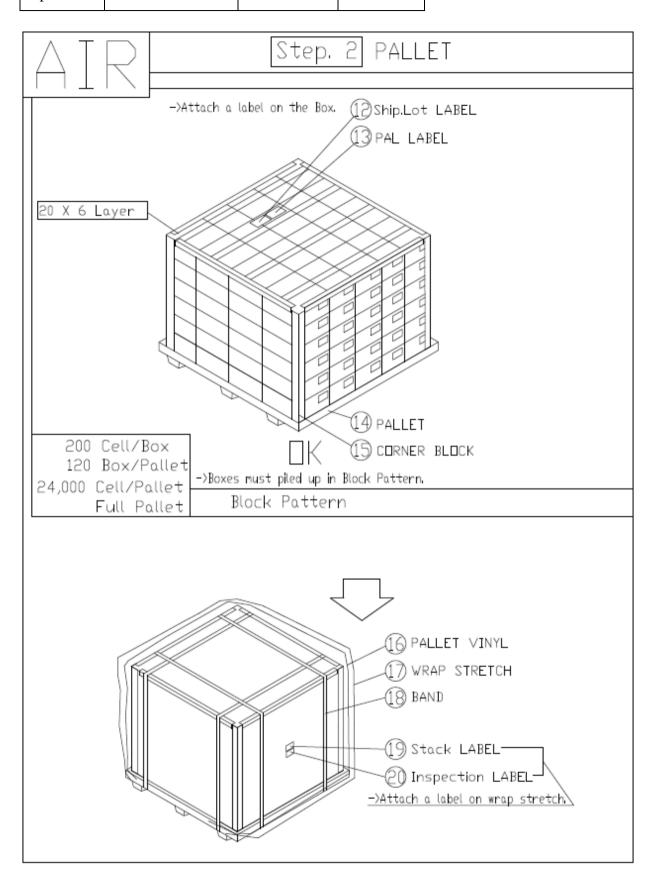


Spec. No.

INR18650-29E

Version No. 1.0





Spec. No.	INR18650-29E	Version No.	1.0	
1				



# Proper Use and Handling of Lithium Ion Cells

See before using lithium-ion cell Supplied by Samsung SDI Co., Ltd.

#### 1. General

This document has been prepared to describe the appropriate cautions and prohibitions, which the customer should take or employ when the customer uses and handles the lithium ion cell to be manufactured and supplied by Samsung SDI Co., Ltd., in order to obtain optimum performance and safety.

# 2. Charging

2.1. Charging current

Charging current should be less than maximum charge current specified in the product specification.

2.2. Charging voltage

Charging should be done by voltage less than that specified in the product specification.

2.3. Charging time

Continuous charging under appropriate voltage does not cause any loss of characteristics. However, the charge timer is recommended to be installed from a safety consideration, which shuts off further charging at time specified in the product specification.

# 2.4. Charging temperature

The cell should be charged within a range of specified temperatures in the product specification.

2.5. Reverse charging

The cell should be connected, confirming that its poles are correctly aligned. Inverse charging should be strictly prohibited. If the cell is connected improperly, it may be damaged.

# 3. Discharging

- 3.1. Discharging
  - 3.1.1. The cell should be discharged at less than maximum discharge current specified in the product specification.
- 3.2. Discharging temperature
  - 3.2.1. The cell should be discharged within a range of temperatures specified in the product specification.

Spec. No. INR18650-29E Version No. 1.0
--



- 3.2.2. Otherwise, it may cause loss of characteristics.
- 3.3. Over-discharging
  - 3.3.1. The system should be equipped with a device to prevent further discharging exceeding discharging cut-off voltage specified in the product specification.(over-discharging)
  - 3.3.2. Over-discharging may cause loss of performance, characteristics, of battery function.
  - 3.3.3. Over-discharging may occur by self-discharge if the battery is left for a very long time without any use.
  - 3.3.4. The charger should be equipped with a device to detect cell voltage and to determine recharging procedures.

#### 4. Storage

- 4.1. Storage conditions
  - 4.1.1. The cell should be stored within a range of temperatures specified in the product specification.
  - 4.1.2. Otherwise, it may cause loss of characteristics, leakage and/or rust.
- 4.2. Long-term storage
  - 4.2.1. The cell should be used within a short period after charging because long-term storage may cause loss of capacity by self-discharging.
  - 4.2.2. If long-term storage is necessary, the cell should be stored at lower voltage within a range specified in the product specification, because storage at higher voltage may cause loss of characteristics.

# 5. Cycle life

- 5.1. Cycle life performance
  - 5.1.1. The cell can be charged/discharged repeatedly up to times specified in the produce specification with a certain level of capacity also specified in the product specification.
  - 5.1.2. Cycle life may be determined by conditions of charging, discharging, operating temperature and/or storage.

#### 6. Design of System

- 6.1. Connection between the cell and the battery
  - 6.1.1. The cell should not be soldered directly with leads. Namely, the cell should be welded with leads on its terminal and then be soldered with wire or leads to soldered lead.
  - 6.1.2. Otherwise, it may cause damage of component, such as separator and insulator, by heat generation.

SAMSUNG SDI Confidential Proprietary



Spec. No.	INR18650-29E	Version No.	1.0

- 6.2 Positioning the battery in the System
  - 6.2.1. The battery should be positioned as possible as far from heat sources and high temperature components.
  - 6.2.2. Otherwise, it may cause loss of characteristics.
- 6.3. Mechanical shock protection of the battery
  - 6.3.1. The battery should be equipped with appropriate shock absorbers in order to minimize shock.
  - 6.3.2. Otherwise, it may cause shape distortion, leakage, heat generation and/or rupture.
- 6.4. Short-circuit protection of the cell
  - 6.4.1. The cell is equipped with an insulating sleeve to protect short-circuit which may occur during transportation, battery assembly and /or system operation.
  - 6.4.2. If the cell sleeve is damaged by some causes such as outside impact, it may cause short-circuit with some wiring inside the battery.
- 6.5. Connection between the battery and charger/system
  - 6.5.1. The battery should be designed to be connected only to the specified charger and system.
  - 6.5.2. A reverse connection of the battery, even in the specified system, should be avoided by employing special battery design such as a special terminals.

# 7. Battery Pack Assembly

- 7.1. Prohibition of usage of damaged cell
  - 7.1.1. The cell should be inspected visually before battery assembly.
  - 7.1.2. The cell should not be used if sleeve-damage, can-distortion and/or electrolyte-smell is detected.
- 7.2. Transportation
  - 7.2.1. If the cell is necessary to transport to order place, such as the battery manufacturer, careful precautions should be taken to avoid damage of cell.

# 8. Others

- 8.1. Disassembly
  - 8.1.1. The cell should not be dismantled from the battery pack.
  - 8.1.2. Internal short-circuit caused by disassembly may lead to heat generation and/or venting.
  - 8.1.3. When the electrolyte is coming in contact with the skin or eyes, wash immediately with fresh water and seek medical advice.



#### 8.2. Short-circuiting

- 8.2.1. Short-circuit results in very high current which leads to heat generation.
- 8.2.2. An appropriate circuitry should be employed to protect accidental short-circuiting.

#### 8.3. Incineration

8.3.1 Incinerating and disposing of the cell in fire are strictly prohibited, because it may cause rupture.

#### 8.4. Immersion

8.4.1 Soaking the cell in water is strictly prohibited, because it may cause melt of components to damaged to functions.

#### 8.5. Mixing use

- 8.5.1. Different types of cell, or same types but different manufacturer's cell may lead to cell rupture or damage to system due to the different characteristics of cell.
- 8.5.2 Do not mix use the cells from different batches/ranks even they are the same cell types from the same manufacturer.

#### 8.6. Battery disposal

- 8.6.1. Although the cell contains no environmentally hazardous component, such as lead or cadmium. the battery should be disposed according to the local regulations when it is disposed.
- 8.6.2. The cell should be disposed with a discharged state to avoid heat generation by an inadvertent short-circuit.
- 8.7. Caution The Battery used in this device may present a risk of fire or chemical burn if mistreated. Do not disassemble, heat above 100°C or incinerate. Replace battery with Samsung SDI battery only. Use of another battery may present a risk of fire or explosion. Dispose of used battery promptly. Keep away from children. Do not disassemble and do not dispose of in fire.

8.8. Warning – Attached

SAMSUNG SDI Con	fidential Proprietary



# Pack Design Guideline (For electrical design)

Item	Portable IT	Power-Tool	Medical	E-Bike	E-Scooter	EV/LEV	ESS/UPS
Standard charging voltage (4.20V cell)	4.20V	4.20V	4.10V	4.10V	4.10V	4.10V	4.00V (4.05V)
Standard charging voltage (4.35V cell)	4.35V	4.35V	4.20V	4.20V	4.20V	4.20V	4.00V (4.05V)
Charging method	CC-CV						
Full-charging cut-off current*	0.05C	0.05C	0.025C	0.025C	0.025C	0.025C	0.025C (Continous)
□ Voltage of Re-charging (4.20V cell)	4.10V	4.10V	4.05V	4.05V	4.05V	4.05V	4.00V (4.05V)
□ Voltage of Re-charging (4.35V cell)	4.25V	4.25V	4.10V	4.10V	4.10V	4.10V	4.00V (4.05V)
LCO Min. voltage of	3.00V	2.50V	3.00V	3.00V	3.00V	3.00V	3.00V
LMO Min. voltage of over-discharging protection	2.50V	2.00V	2.50V	2.50V	2.50V	2.50V	2.50V
Image: Min. voltage of       NCA       terminate discharging	2.50V						
NCM Min. voltage of over-discharging protection	2.30V	2.00V	2.50V	2.50V	2.50V	2.50V	2.50V
BMS Shut Down Voltage**	2.00V						
Max. consumption current of BMS after shut down	10µA/Cell						
Do not charge***	↓ 1.00V						
Pre-charging voltage range****	1.0V ~ 3.0V						
Current range of Pre-charging	0.1C ~ 0.5C						

#### Remark:

\* Current of cell which full-charging shall be terminated.

\*\* Voltage condition of BMS which shall be shut down.

\*\*\* Under 1.0V voltage, do not charge the cell.

\*\*\*\* Voltage range of cell which shall be charged by Pre-charging.

#### If a customer's battery pack cannot meet the requirements above, SDI cannot take responsibility for a quality issue about a battery cell.

SA	MSUNG	SDI (	Conj	fidential	<u>Proprieta</u>	ry



# Pack Design Guideline (For mechanical design)

Item	Portable IT	Power-Tool	Medical	E-Bike	E-Scooter	EV/LEV	ESS/UPS
<ul> <li>Need partitions(separator) between</li> <li>BMS and a Cell</li> </ul>	O	O	Ø	O	O	O	Ø
<ul> <li>Need to check if the pack is designed to be able to avoid thermal runaway (1KWh <sup>↑</sup>)</li> </ul>					O	0	Ø
Need to analyze the battery pack's thermal distribution and its effect on the pack's life cycle					Ø	O	Ø
<ul> <li>Need to use a non-flammable</li> <li>(VO level) case</li> </ul>	O	O	O	Ø	O	0	Ø
<ul> <li>Need to apply improved material (Steel) to the case</li> </ul>						O	Ø
Need to analyze the battery pack's structure, system, installation status and use environment						0	Ø

If a customer's battery pack cannot meet the requirements above, SDI cannot take responsibility for a quality issue about a battery cell.

Spec. No.	INR18650-29E	Version No.	1.0
Spectra.			110



# Handling precaution and prohibitions of lithium ion rechargeable cells and batteries

Inaccurate handling of lithium ion and lithium ion polymer rechargeable battery may cause leakage, heat, smoke, an explosion, or fire.

This could cause deterioration of performance or failure. Please be sure to follow instructions carefully.

1.1. Storage

Store the battery at low temperature (below 20°C is recommended), low humidity, no dust and no corrosive gas atmosphere.

1.2. Safety precaution and prohibitions

To assure product safety, describe the following precautions in the instruction manual of the application.

#### [Danger!]

Electrical misusage

Use dedicated charger.

Use or charge the battery only in the dedicated application.

Don't charge the battery by an electric outlet directly or a cigarette lighter charger.

Don't charge the battery reversely.

Environmental misusage

Don't leave the battery near the fire or a heated source.

Don't throw the battery into the fire.

Don't leave, charge or use the battery in a car or similar place where inside of temperature may be over 60°C.

Don't immerse, throw, wet the battery in water / seawater.

#### others

Don't fold the battery cased with laminated film such as pouch and Polymer.

Don't store the battery in a pocket or a bag together with metallic objects such as keys, necklaces, hairpins, coins, or screws.

Don't short circuit (+) and (-) terminals with metallic object intentionally.

Don't pierce the battery with a sharp object such as a needle, screw drivers.

Don't heat partial area of the battery with heated objects such as soldering iron.

Don't hit with heavy objects such as a hammer, weight.

SA	MSUNG SDI	Confidentia	l Proprietary

Spec. No.	INR18650-29E	Version No.	1.0
-----------	--------------	-------------	-----



Don't step on the battery and throw or drop the battery on the hard floor to avoid mechanical shock.

Don't disassemble the battery or modify the battery design including electric circuit.

Don't solder on the battery directly.

Don't use seriously scared or deformed battery.

Don't put the battery into a microwave oven, dryer ,or high-pressure container.

Don't use or assemble the battery with other makers' batteries, different types and/or models of

batteries such as dry batteries, nickel-metal hydride batteries, or nickel-cadmium batteries.

Don't use or assemble old and new batteries together.

#### [Warning!]

Stop charging the battery if charging isn't completed within the specified time.

Stop using the battery if the battery becomes abnormally hot, order, discoloration, deformation, or abnormal conditions is detected during use, charge, or storage.

Keep away from fire immediately when leakage or foul odors are detected. If liquid leaks onto your skin or cloths, wash well with fresh water immediately.

If liquid leaking from the battery gets into your eyes, don't rub your eyes and wash them with clean water and go to see a doctor immediately.

If the terminals of the battery become dirty, wipe with a dry cloth before using the battery.

The battery can be used within the following temperature ranges. Don't exceed these ranges.

Charge temperature ranges : 0°C ~ 45°C

Discharge Temperature ranges : -20°C ~ 60°C

Store the battery at temperature below 60°C

Cover terminals with proper insulating tape before disposal.

# [Caution!]

Electrical misusage

Battery must be charge with constant current-constant voltage (CC/CV).

Charge current must be controlled by specified value in Cell specification.

Cut-off Voltage of charging must be 4.20V

Charger must stop charging battery by detecting either charging time or current specified in Cell's specification.

Discharge current must be controlled by specified value in Cell's specification.

Cut-off Voltage of discharging must be over 2.5V.

SAMSUNG SDI Conjuentiai Proprietary						
Spec. No.	INR18650-29E	Version No.	1.0			



others

Keep the battery away from babies and children to avoid any accidents such as swallow.

MELING CDI C. C.1. C. I.D.

If younger children use the battery, their guardians should explain the proper handling method and precaution before using.

Before using the battery, be sure to read the user's manual and precaution of it's handling.

Before using charger, be sure to read the user's manual of the charger.

Before installing and removing the battery from application, be sure to read user's manual of the application.

Replace the battery when using time of battery becomes much shorter than usual.

- Cover terminals with insulating tape before proper disposal.
- If the battery is needed to be stored for an long period, battery should be removed from the application and stored in a place where humidity and temperature are low.
- While the battery is charged, used and stored, keep it away from object materials with static electric chargers.

# Safety handling procedure for the transporter

Quarantine

Packages that are crushed, punctured or torn open to reveal contents should not be transported. Such packages should be isolated until the shipper has been consulted, provided instructions and, if appropriate, arranged to have the product inspected and repacked.

Spilled Product

In the event that damage to packaging results in the release of cells or batteries, the spilled products should be promptly collected and segregated and the shipper should be contacted for instructions.

# Design of positioning the battery pack in application and charger

To prevent the deterioration of the battery performance caused by heat, battery shall be positioned away from the area where heat is generated in the application and the charger.

SAMSUNG SDI Confidential Proprietary						
Spec. No.	INR18650-29E	Version No.	1.0			

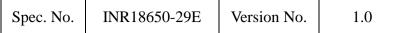
# Design of the battery pack

Be sure adopting proper safe device such as PTC specified type or model in Cell Specification. If you intend to adopt different safety device which is not specified in Cell Specification, please contact Samsung SDI to investigate any potential safety problem.

MSUNG

Be sure designing 2nd protective devices such as PTC & PCM at the same time to protect Cell just in case one protective device is fault.

Please contact following offices when you need any help including safety concerns.





# Samsung SDI emergency contact information

Samsung SDI Co., Ltd (Headquarter) 150-20, Gongse-ro, Giheung-gu, Yongin-si, Gyunggi-do, Korea Tel: +82-31-8006-3100, Fax : +82-31-210-7887
Samsung SDI Co., Ltd (Cheonan Factory, Production) 467, Beonyeong-ro, Seobuk-gu, Cheonan-si, Chungcheongnam-Do, Korea Tel: +82-41-560-3114, Fax : +82-41-550-3399
Samsung SDI China Co., Ltd (Tianjin Factory, Production) 301726, China Tianjin Developing Zone OF Yi-Xian Park, Wuqing Country, TianJin, China Tel: +86-22-8212-9971(5300),
Samsung SDI Energy Malaysia SDN. Bhd. (Malaysia Factory, Production) Lot 635 & 660, Kawasan Perindustrian, Tuanku Jaafar, 71450 Sungai Gadut, Negeri Sembilan Darul Khusus, Malaysia Tel: (+60)6-677-6160, 6153, Fax: (+60)6-677-6164
Samsung SDI America, Inc (San Jose, Sales) 3655 North First St. San Jose CA 95134 Tel: +1-408-544-4541, Fax: +1-949-260-2221
Samsung SDI Europe GmbH (Munich, Sales) 85737, Oskar-Messter-Strasse 29 Ismaning, Germany Tel: +49-89-9292-7799(20), Fax: +49-89-9292-7799(99)
Samsung SDI Japan Co., Ltd (Tokyo, Sales) 108-0075, Shinagawa Grand Central Tower 9F, 2-16-4, Konan, Minato-ku, Tokyo, Japan Tel. +81-3-6369-6401, +81-3-6369-6404 Fax. +81-3-6369-6388
Samsung SDI Taiwan Branch (Taipei, Sales) 9F-1,399 Ruey Kuang Road, Neihu, Taipei, Taiwan Tel: +886-2-2656-8300, Fax: +886-2-2656-8329
Samsung SDI India Branch (New Delhi, Sales) 1st FI.M-6 Uppal's Plaza, Jasola District Centre, New Delhi 110025, INDIA Tel. +91-11-4316-1224, +91-11-4316-1221 Fax. +91-11-4316-1200